


### B412 10" Natural Stone Grinder Manual



COPYRIGHT © 2009 BY CRAFTEX INDUSTRIES INC. NO PORTION OF THIS MANUAL MAY BE REPRODUCED WITHOUT THE WRITTEN CONSENT OF CRAFTEX INDUSTRIES INC.

0

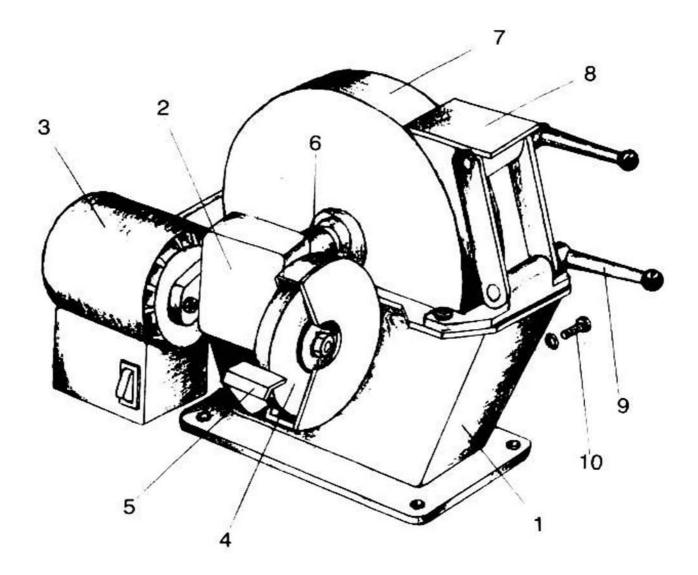
## 250mm (10") Stone Viking Grinder



- Designed for both sharpening fine edge tools and grinding and resharpening heavier tools.
- Delivered with deck watertight motor  $2 \text{ m} (6\frac{1}{2} \text{ ft})$  rubber cable, superior quality tool rest and eyeshield.
- Watertub base with four bores for fastening to working place.
- Packed in attractive styrofoam display box.


Model	Voltage	R.P.M.	Crinding Wheel Dia x Thickness x Hole	Weight
40250	1x220/240V	2800 60	5" x 5/8" x 1/2"	15 Kgs
	1 × 110V	3500 74	10'' × 2'' × 7/8''	

# 250mm (10") **Stone Viking Grinder**




- 1. BASE
- 2. GEAR BOX
- 3. MOTOR
- 4. 5" GRINDING WHEEL
- 5. ADJUSTABLE TOOL REST 10. SCREW


- 6. OIL FEEDER
- 7. 10" GRINDING WHEEL
- 8. TOOL REST TABLE
- 9. ADJUSTING HANDLE




5" GRINDING WHEEL- For coarse grinding only, use it only when coarse grinding is required for the work piece. (FIG 4)


#### ADJUSTABLE TOOL REST (FIG 5 )






OIL FEEDER- Lubricate the spindle after 6 hours' continuous work to keep the spindle run smooth. (FIG 6 )






TOOL REST TABLE- The adjustable design of tool rest enable a desired angle to be adjusted for different work piece. (FIG 8 )


10" GRINDING WHEEL- 10" Grinding wheel is made in fine grit, only guid for sharpening and polishing, not suitable for heavy grinding. (FIG 7)



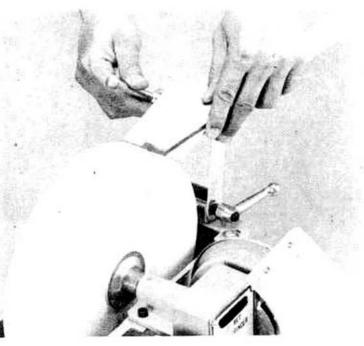
SCREW- Remove the screw to drain the water. (FIG10)




ADJUSTING HANDLE-Adjustable handle to loose and fasten the work table. (FIG 9)



Wet sharpen hardened cutting tools without ruining their temper.

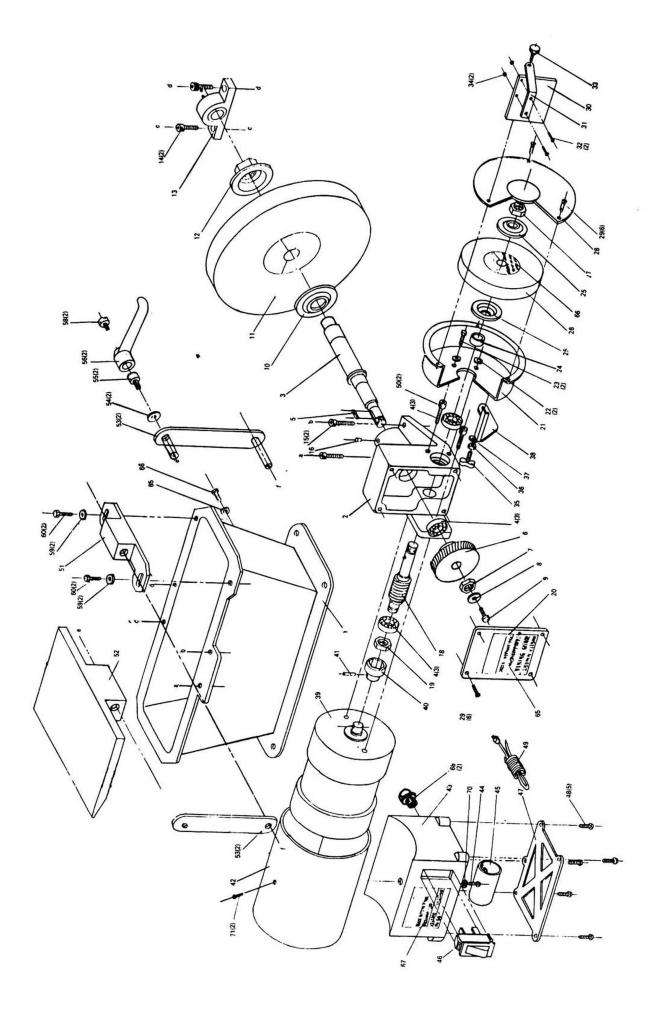


Sliding angle jig facilitates sharpening doubleangle cutting tools



Point screwdrivers; put a keen edge on knives, scissors and other household items.

Sharpen twist drills, lathe tool bits and other workshop cutting tools.



VICKING GRINDER							
NO.	NOMENCLATURE	NO.	NOMENCLATURE				
Margher Street	BASE	38					
2	GEAR BOX	39	MOTOR				
3	SPINDLE	40	The second se				
4	BALL BEARING 6001 ZZ	41	PIN				
5	PIN KEY $4 \times 4$	42	MOTOR COVER				
6	WORM GEAR	43	SWITCH BOX				
	HEX NUT 1"	44					
1 2 3 4 5 6 7 8 9	WASHER	45 46					
10	HEX HD BOLT FLANGE	47					
11	GRINDING WHEEL 10"	48	TAPPING				
12	FLANGE	49	POWER CORD SCREW				
13	GUIDE CLAMP	50	HEX SOC HD CAP SCREW				
14	HEX SOC HD CAP SCREW 1"	51	TABLE BRACKET				
15	HEX SOC HD CAP SCREW 1"	52	TOOL REST TABLE				
16	OIL FEEDER	53					
17		54	WASHER				
18	WORM SHAFT	55					
19	HEX NUT 1"	56	ADJUSTING HANDLE				
20	GEAR BOX COVER	57 58	HEX SOC HD CAP SCREW				
21	WHEEL GUARD	59	WASHER				
22	washer HEX HD BOLT	60	HEX HD BOLT				
24	SPACER	61	HER HO DOL!				
25		62					
26	GRINDING WHEEL	63					
27	HEX NUT	64					
28	WHEEL COVER	65	OIL SEAL				
29	TRUSS HD SCREW	66	GRINDING WHEEL NAME PLATE				
30		67	MOTOR NAME PLATE				
31		68	ELECTRIC BUSH				
32	TRUSS HD SCREW	69	ELECTRIC PIPE WASHER				
33	KNOB STUD	70 71	CROSS HEAD SCREW				
34	hex nut WING NUT	72	logo label				
36	HEX NUT	73					
37	WASHER	74	NAME PLATE				



#### WARRANTY

#### **CRAFTEX 1 YEAR LIMITED WARRANTY**

Craftex warrants every product to be free from defects in materials and agrees to correct such defects where applicable. This warranty covers <u>one year</u> for parts and 90 days for labour (unless specified otherwise), to the original purchaser from the date of purchase but does not apply to malfunctions arising directly or indirectly from misuse, abuse, improper installation or assembly, negligence, accidents, repairs or alterations or lack of maintenance.

#### Proof of purchase is necessary.

All warranty claims are subject to inspection of such products or part thereof and Craftex reserves the right to inspect any returned item before a refund or replacement may be issued.

This warranty shall not apply to consumable products such as blades, bits, belts, cutters, chisels, punches etceteras.

Craftex shall in no event be liable for injuries, accidental or otherwise, death to persons or damage to property or for incidental contingent, special or consequential damages arising from the use of our products.

#### **RETURNS, REPAIRS AND REPLACEMENTS**

To return, repair, or replace a Craftex product, you must visit the appropriate Busy Bee Tools showroom or call 1-800-461-BUSY. Craftex is a brand of equipment that is exclusive to Busy Bee Tools.

For replacement parts directly from Busy Bee Tools, for this machine, please call 1-800-461-BUSY (2879), and have your credit card and part number handy.

- All returned merchandise will be subject to a minimum charge of 15% for re-stocking and handling with the following qualifications.
- Returns must be pre-authorized by us in writing.
- We do not accept *collect* shipments.
- Items returned for warranty purposes must be insured and shipped pre-paid to the nearest warehouse
- Returns must be accompanied with a copy of your original invoice as proof of purchase. Returns must be in an un-used condition and shipped in their original packaging a letter explaining your reason for the return. Incurred shipping and handling charges are not refundable.
- Busy Bee will repair or replace the item at our discretion and subject to our inspection.
- Repaired or replaced items will be returned to you pre-paid by our choice of carriers.
- Busy Bee reserves the right to refuse reimbursement or repairs or replacement if a third party without our prior authorization has carried out repairs to the item.
- Repairs made by Busy Bee are warranted for 30 days on parts and labour.
- Any unforeseen repair charges will be reported to you for acceptance prior to making the repairs.
- The Busy Bee Parts & Service Departments are fully equipped to do repairs on all products purchased from us with the exception of some products that require the return to their authorized repair depots. A Busy Bee representative will provide you with the necessary information to have this done.
- For faster service it is advisable to contact the nearest Busy Bee location for parts availability prior to bringing your product in for repair.